



# **IBM IntelliStation POWER**

# **POWER 265**



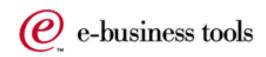




#### February 2002

© International Business Machines Corporation 2002 All Rights Reserved

www.ibm.com/intelliStation



# Notes to Presenter

### **REQUIRED CHARTS**

The presenter must display the **Special Notices** chart, the **Notes on Benchmarks and Values** charts (if the referenced values are given), and the **Notes on Performance Estimates** chart (if the referenced performance estimates are given) during the course of the presentation. Any printed copies of this presentation that are distributed must include legible copies of these charts. If printed copies are not distributed, the attendees must be offered the option to receive legible printed copies of these charts.

#### TRADEMARKS

Please review the **Special Notices** page prior to updating this presentation to ensure all trademarks used are given proper attribution.

### SPEAKER NOTES

This presentation may contain speaker notes available imbedded or as a separate file. Please ensure these are utilized if available.

2

# **Special Notices**



This presentation was produced in the United States. IBM may not offer the products, programs, services or features discussed herein in other countries, and the information may be subject to change without notice. Consult your local IBM business contact for information on the products, programs, services, and features available in your area. Any reference to an IBM product, program, service or feature is not intended to state or imply that only IBM's product, program, service or feature that does not infringe on any of IBM's intellectual property rights may be used instead of the IBM product, program, service or feature.

The [e(logo)server] brand consists of the established IBM e-business logo followed by the descriptive term "server".

Information in this presentation concerning non-IBM products was obtained from the suppliers of these products, published announcement material or other publicly available sources. Sources for non-IBM list prices and performance numbers are taken from publicly available information including D.H. Brown, vendor announcements, vendor WWW Home Pages, SPEC Home Page, GPC (Graphics Processing Council) Home Page and TPC (Transaction Processing Performance Council) Home Page. IBM has not tested these products and cannot confirm the accuracy of performance, compatibility or any other claims related to non-IBM products. Questions on the capabilities of non-IBM products should be addressed to the suppliers of those products.

IBM may have patents or pending patent applications covering subject matter in this presentation. The furnishing of this presentation does not give you any license to these patents. Send license inquires, in writing, to IBM Director of Licensing, IBM Corporation, New Castle Drive, Armonk, NY 10504-1785 USA.

All statements regarding IBM's future direction and intent are subject to change or withdrawal without notice, and represent goals and objectives only. Contact your local IBM office or IBM authorized reseller for the full text of a specific Statement of General Direction.

The information contained in this presentation has not been submitted to any formal IBM test and is distributed "AS IS". While each item may have been reviewed by IBM for accuracy in a specific situation, there is no guarantee that the same or similar results will be obtained elsewhere. The use of this information or the implementation of any techniques described herein is a customer responsibility and depends on the customer's ability to evaluate and integrate them into the customer's operational environment. Customers attempting to adapt these techniques to their own environments do so at their own risk.

IBM is not responsible for printing errors in this presentation that result in pricing or information inaccuracies.

The information contained in this presentation represents the current views of IBM on the issues discussed as of the date of publication. IBM cannot guarantee the accuracy of any information presented after the date of publication.

All prices shown are IBM's suggested list prices; dealer prices may vary.

IBM products are manufactured from new parts, or new and serviceable used parts. Regardless, our warranty terms apply.

Information about non-IBM products was obtained from suppliers of those products. IBM makes no representations or warranties regarding these products. Non-IBM products are offered and warranted by third-parties, not IBM.

### **Notes on Benchmarks and Values**



The benchmarks and values shown herein were derived using particular, well configured, development-level computer systems. Unless otherwise indicated for a system, the values were derived using 32-bit applications and external cache, if external cache is supported on the system. All benchmark values are provided "AS IS" and no warranties or guarantees are expressed or implied by IBM. Actual system performance may vary and is dependent upon many factors including system hardware configuration and software design and configuration. Buyers should consult other sources of information to evaluate the performance of systems they are considering buying and should consider conducting application oriented testing. For additional information about the benchmarks, values and systems tested, contact your local IBM office or IBM authorized reseller or access the following on the Web:

 TPC
 http://www.tpc.org
 LINPACK
 http://www.netlib.no/netlib/benchmark/performance.ps
 Pro/E
 http://www.proe.com

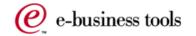
 SPEC
 http://www.spec.org GPC
 http://www.spec.org/gpc
 NotesBench Mail
 http://www.notesbench.org

 VolanoMark
 http://www.volano.com
 http://www.spec.org/gpc
 NotesBench Mail
 http://www.notesbench.org

Unless otherwise indicated for a system, the performance benchmarks were conducted using AIX V4.2.1 or 4.3, IBM C Set++ for AIX/6000 V4.1.0.1, and AIX XL FORTRAN V5.1.0.0 with optimization where the compilers were used in the benchmark tests. The preprocessors used in the benchmark tests include KAP 3.2 for FORTRAN and KAP/C 1.4.2 from Kuck & Associates and VAST-2 v4.01X8 from Pacific-Sierra Research. The preprocessors were purchased separately from these vendors.

The following SPEC and LINPACK benchmarks reflect microprocessor, memory architecture, and compiler performance of the tested system (XX is either 95 or 2000):

- SPECintXX SPEC component-level benchmark that measures integer performance. Result is the geometric mean of eight tests comprising the CINTXX benchmark suite. All of these are written in the C language. SPECint\_baseXX is the result of the same tests as CINTXX with a maximum of four compiler flags that must be used in all eight tests.
- SPECint\_rateXX Geometric average of the eight SPEC rates from the SPEC integer tests (CINTXX). SPECint\_base\_rateXX is the result of the same tests as CINTXX with a maximum of four compiler flags that must be used in all eight tests.
- SPECfpXX SPEC component-level benchmark that measures floating-point performance. Result is the geometric mean of ten tests, all written in FORTRAN, included in the CFPXX benchmark suite. SPECfp\_baseXX is the result of the same tests as CFPXX with a maximum of four compiler flags that must be used in all ten tests.
- SPECfp\_rateXX Geometric average of the ten SPEC rates from SPEC floating-point tests (CFPXX). SPECfp\_base\_rateXX is the result of the same tests as CFPXX with a maximum of four compiler flags that must be used in all ten tests.
- SPECweb96 Maximum number of Hypertext Transfer Protocol (HTTP) operations per second achieved on the SPECweb96 benchmark without significant degradation of response time. The Web server software is ZEUS v.1.1 from Zeus Technology Ltd.
- SPECweb99 Number of conforming, simultaneous connections the Web server can support using a predefined workload. The SPECweb99 test
  harness emulates clients sending the HTTP requests in the workload over slow Internet connections to the Web server. The Web server software is
  Zeus from Zeus Technology Ltd.



4

### **Notes on Benchmarks and Values (Cont.)**



- LINPACK DP (Double Precision) n=100 is the array size. The results are measured in megaflops (MFLOPS).
- LINPACK SP (Single Precision) n=100 is the array size. The results are measured in MFLOPS.
- LINPACK TPP (Toward Peak Performance) n=1,000 is the array size. The results are measured in MFLOPS.
- LINPACK HPC (Highly Parallel Computing) solve largest system of linear equations possible. The results are measured in GFLOPS.

VolanoMark is a 100% Pure Java server benchmark characterized by long-lasting network connections and high thread counts. In this context, long-lasting means the connections last several minutes or longer, rather than just a few seconds. The VolanoMark benchmark creates client connections in groups of 20 and measures how long it takes for the clients to take turns broadcasting their messages to the group. At the end of the test, it reports a score as the average number of messages transferred by the server per second.

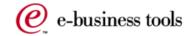
VolanoMark 2.1.2 local performance test measures throughput in messages per second. The final score is the average of the best two out of three results.

The following Transaction Processing Performance Council (TPC) benchmarks reflect the performance of the microprocessor, memory subsystem, disk subsystem, and some portions of the network:

- tpmC TPC Benchmark C throughput measured as the average number of transactions processed per minute during a valid TPC-C configuration run of at least twenty minutes.
- \$/tpmC TPC Benchmark C price/performance ratio reflects the estimated five year total cost of ownership for system hardware, software, and maintenance and is determined by dividing such estimated total cost by the tpmC for the system.
- QppH is the power metric of TPC-H and is based on a geometric mean of the 17 TPC-H queries, the insert test, and the delete test. It measures the ability of the system to give a single user the best possible response time by harnessing all available resources. QppH is scaled based on database size from 30GB to 1TB.

- QthH is the throughput metric of TPC-H and is a classical throughput measurement characterizing the ability of the system to support a multiuser workload in a balanced way. A number of query users is chosen, each of which must execute the full set of 17 queries in a different order. In the background, there is an update stream running a series of insert/delete operations. QthH is scaled based on the database size from 30GB to 1TB.

- \$/QphH is the price/performance metric for the TPC-H benchmark where QphH is the geometric mean of QppH and QthH. The price is the five-year cost of ownership for the tested configuration and includes maintenance and software support.



5

### **Special Notices (Cont.)**



Information provided in this presentation and information contained on IBM's past and present Year 2000 Internet Web site pages regarding products and services offered by IBM and its subsidiaries are "Year 2000 Readiness Disclosures" under the Year 2000 Information and Readiness Disclosure Act of 1998, a U.S statute enacted on October 19, 1998. IBM's Year 2000 Internet Web site pages have been and will continue to be our primary mechanism for communicating year 2000 information. Please see the "legal" icon on IBM's Year 2000 Web site (www.ibm.com/year2000) for further information regarding this statute and its applicability to IBM.

Any performance data contained in this presentation was determined in a controlled environment. Therefore, the results obtained in other operating environments may vary significantly. Some measurements quoted in this presentation may have been made on development-level systems. There is no guarantee these measurements will be the same on generally-available systems. Some measurements quoted in this presentation may have been estimated through extrapolation. Actual results may vary. Users of this presentation should verify the applicable data for their specific environment.

The following terms are registered trademarks of International Business Machines Corporation in the United States and/or other countries: AIX, AIXwindows, AS/400, C Set++, CICS, CICS/6000, DataHub, DataJoiner, DB2, DEEP BLUE, DYNIX, DYNIX/ptx, e(logo), ESCON, IBM, IBM(logo), Information Warehouse, Intellistation, IQ-Link, LANStreamer, LoadLeveler, Magstar, MediaStreamer, Micro Channel, MQSeries, Net.Data, Netfinity, NUMA-Q, OS/2, OS/390, OS/400, Parallel Sysplex, PartnerLink, PartnerWorld, POWERparallel, PowerPC, PowerPC(logo), ptx/ADMIN, RISC System/6000, RS/6000, S/390, Scalable POWERparallel Systems, SecureWay, Sequent, SP2, System/390, The Engines of e-business, ThinkPad, Tivoli(logo), TURBOWAYS, VisualAge, WebSphere. The following terms are trademarks of International Business Machines Corporation in the United States and/or other countries: AIX/L, AIX/L(logo), AIX 5L, AIX PVMe, Application Region Manager, AS/400e, Blue Gene, Chipkill, ClusterProven, DB2 OLAP Server, DB2 Universal Database, e(logo)business, GigaProcessor, HACMP/6000, Intelligent Miner, iSeries, Network Station, NUMACenter, PowerPC Architecture, PowerPC 604, POWER2 Architecture, pSeries, Sequent (logo), SequentLINK, Service Director, Shark, SmoothStart, SP, Tivoli Enterprise, TME 10, Videocharger, Visualization Data Explorer, xSeries, zSeries. A full list of U.S. trademarks owned by IBM may be found at http://iplswww.nas.ibm.com/wpts/trademarks/trademar.htm.

Lotus and Lotus Notes are registered trademarks and Domino and Notes are trademarks of Lotus Development Corporation in the United States and/or other countries.

NetView, Tivoli and TME are registered trademarks and TME Enterprise is a trademark of Tivoli Systems, Inc. in the United States and/or other countries.

Microsoft, Windows, Windows NT and the Windows logo are registered trademarks of Microsoft Corporation in the United States and/or other countries.

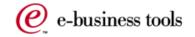
UNIX is a registered trademark in the United States and other countries licensed exclusively through The Open Group.

LINUX is a registered trademark of Linus Torvalds.

Intel and Pentium are registered trademarks and MMX, Itanium, Pentium II Xeon and Pentium III Xeon are trademarks of Intel Corporation in the United States and/or other countries.

Java and all Java-based trademarks and logos are trademarks of Sun Microsystems, Inc. in the United States and/or other countries.

Other company, product and service names may be trademarks or service marks of others.



### **Notes on Benchmarks and Values (Cont.)**



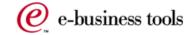
The following graphics benchmarks reflect the performance of the microprocessor, memory subsystem, and graphics adapter: - SPECxpc results - Xmark93 is the weighted geometric mean of 447 tests executed in the x11perf suite and is an indicator of 2D graphics performance in an X environment. Larger values indicate better performance.

- SPECplb results (graPHIGS) PLBwire93 and PLBsurf93 are geometric means of literal and optimized Picture Level Benchmark (PLB) tests for 3D wireframe and 3D surface tests, respectively. The benchmark and tests were developed by the Graphics Performance Characterization (GPC) Committee. The results shown used the graPHIGS API. Larger values indicate better performance.
- SPECopc results CDRS-04, DX-05, DX-06, DRV-05, DRV-06, Light-03, Light-04, AWadvs-03, AWadvs-04, ProCDRS-02, and ProCDRS-03 are weighted geometric means of individual viewset metrics. The viewsets were developed by ISVs (independent software vendors) with the assistance of OPC (OpenGL Performance Characterization) member companies. Larger values indicate better performance.

The following graphics benchmarks reflect the performance of the microprocessor, memory subsystem, graphics adapter, and disk subsystem: Bench95 and Bench97 Pro/E results - Bench95 and Bench97 Pro/E benchmarks have been developed by Texas Instruments to measure UNIX and NT workstations in a comparable real-world environment. Results shown are in minutes. Lower numbers indicate better performance.

The NotesBench Mail workload simulates users reading and sending mail. A simulated user will execute a prescribed set of functions 4 times per hour and will generate mail traffic about every 90 minutes. Performance metrics are:

- NotesMark transactions/minute (TPM).
- NotesBench users number of client (úser) sessions being simulated by the NotesBench workload.
- \$/NotesMark ratio of total system cost divided by the NotesMark (TPM) achieved on the Mail workload.
- \$/User ratio of total system cost divided by the number of client sessions successfully simulated for the NotesBench Mail workload measured. Total system cost is the price of the server under test to the customer, including hardware, operating system, and Domino Server licenses.



7

### **Notes on Performance Estimates**



#### rPerf

rPerf (Relative Performance) is an estimate of commercial processing performance relative to other pSeries systems. It is derived from an IBM analytical model which uses characteristics from internal workloads, TPC and SPEC benchmarks. rPerf is not intended to represent any specific public benchmark and should not reasonably be used in that way. The model simulates some of the system's operations such as CPU, cache, and memory. However, it does not simulate disk or network I/O operations. Although the model uses general database and operating system parameters, it does not reflect specific databases or AIX version or releases. Unless otherwise indicated for a system, the model assumes the use of 32-bit applications.

Unless otherwise indicated, rPerf is estimated only at the time the system is introduced. An IBM @server pSeries 640 model B80 is the baseline reference system and has a value of 1.0. Although rPerf may be used to compare estimated IBM UNIX commercial processing performance, actual system performance may vary and is dependent upon many factors including system hardware configuration and software design, operating system release and configuration. All performance estimates are provided "AS IS" and no warranties or guarantees are expressed or implied by IBM. Buyers should consult other sources of information, including system benchmarks, to evaluate the performance of a system they are considering buying. For additional information about rPerf, system performance, and benchmarks, contact your local IBM office or IBM authorized reseller or access the following Web sites:

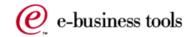
SPEChttp://www.spec.orgTPChttp://www.tpc.orgLinpackhttp://www.netlib.no/netlib/benchmark/performance.psVolanoMarkhttp://www.volano.com

Pro/Ehttp://www.proe.comGPChttp://www.spec.org/gpcNotesBench Mailhttp://www.notesbench.org

#### RQP

Relative Query Performance (RQP) is based on internal measurements and modeling of IBM UNIX systems and may be used to augment other performance and marketing information available in assisting the sizing and selection of systems for data marts, data warehouses, OLAP, and data mining. This helps IBM define its current position in business intelligence and decision support relative to previously announced IBM UNIX systems. RQP is an easy-to-use metric for evaluating a system's ability to process complex queries and data sets commonly found in data marts and entry to midrange data warehouses.

RQP is an estimate of performance in business intelligence applications where complex queries are used for decision support. RQP is intended to position IBM UNIX SMP systems relative to the performance of an IBM RS/6000 Model F50 166 MHz system. As the baseline system, the Model F50 has a RQP value of 1. RQP estimates do not reflect specific databases nor AIX versions or releases. Although RQP may be used to compare estimated system performance in business intelligence applications, actual system performance may vary and is dependent upon many factors including system hardware configuration and software design and configuration. All performance estimates are provided "AS IS" and no warranties or guarantees are expressed or implied by IBM. Buyers should consult other sources of information, including system benchmarks, to evaluate the performance of a system they are considering buying.






# **Family Compare and Contrast**

# UNIX<sup>®</sup> POWER family

- IBM RISC processors and chipsets
- IBM graphics solutions
- IBM and non-IBM peripherals
- IBM operating system AIX®
- IBM and 3rd party applications

# Pro Family

- Intel<sup>®</sup> processors and chipsets
- 3rd party graphics solutions
- IBM and non-IBM peripherals
- Microsoft and Linux<sup>®</sup> (Red Hat, SuSE, TurboLinux)
- 3rd party applications



*e*-business tools

### **AIX UNIX Workstation Family**

- Designed to deliver application performance
  Broad range of graphics and options
  AIX 4.3 and 5L<sup>™</sup>
  - IntelliStation<sup>®</sup>



# RS/6000

IntelliStation

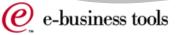
### 44P Model 270

- 1-4 way, 64-bit POWER3-II processors
- Copper Technology
- 375 MHz with 4MB ECC L2 and 450 MHz with 8MB ECC L2
- Up to 16GB memory



### 44P Model 170

- 64-bit POWER3<sup>™</sup>-II processor
- Copper technology
- 333 MHz, 400 MHz and 450 MHz
- Up to 2GB memory



### POWER 265

- 1-2 way 64-bit POWER3-II processors
- Copper technology
- 450 MHz with 4MB ECC L2
- Up to 8GB memory

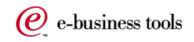


# **Steps to a Good Workstation Fit**

# *It's as easy as 1 - 2 - 3...*

- Identify the key application(s)
- Determine application requirements
  - Certified hardware and operating systems
  - Performance requirements (systems vs graphics, vs I/O throughput)
  - -Weigh price/performance tradeoffs
  - Evaluate solution integration/validation done by vendor
     (Did you know that IBM validates same AIX level with top MCAD applications?)
- Choose the appropriate workstation and graphics
  - Processor
  - Graphics
  - Memory
  - Disk

IntelliStation POWER 265EX.PRZ









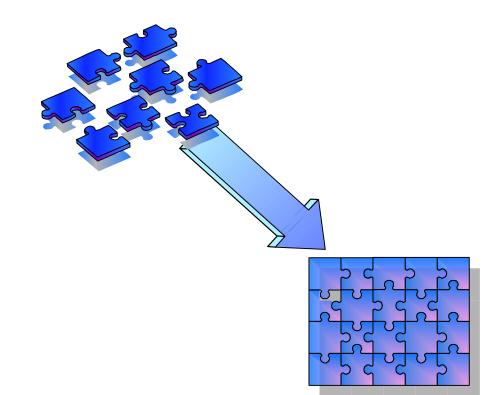


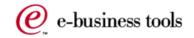
### Why IBM?



# It's not about the hardware, it's about the solution ...

- Experience, vision and technology leadership
- Stability and sustained growth
- Global distribution and support
- Diverse, flexible solution offerings
- Passion for performance
- Application and industry focus
- Real-world application testing
- Dedication to quality
- Added value elements
- Acquisition choices





#### IntelliStation POWER 265EX.PRZ

e-business tools

# **IntelliStation Target Segments**

#### MCAD -- Mechanical Computer-Aided Design

- -3D design and digital mockup
- Including manufacturing simulation

#### Engineering Analysis

- Finite-element analysis (FEA)
- Computational Fluid Dynamics or CFD

#### A/E/C -- Architecture/Engineering/Construction

 Design and life-cycle management of facilities, industrial plants, transportation infrastructure

#### GIS -- Geographic Information Systems

-Creation, analysis and integration of spatial data

#### EDA -- Electronic Design Automation


- Electrical and mechanical design of integrated circuits and printed circuit boards

#### Life Sciences

-Research, analysis, simulation of genes, drugs, etc.

#### Finance

- Market/Stock Trend anaysis, Traders desktops, etc.









IntelliStation >



# **Competition - POWER Series**

#### IBM Advantages

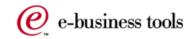
- CATIA leadership and experience
  - IBM Dassault Systemes International Competency Center (IDSICC) to integrated CATIA/ENOVIA solution staff, benchmarks, etc.
  - Integration Centers for Enterprise solutions
  - Leadership price/performance
- AIX is the industry leading UNIX OS
- Leadership graphics performance
- ISV relationships and certifications
- Clear product and technology roadmap
- Solid, market presence & delivery
- Systems management experience
- Enterprise level solutions



#### POWER 265 (2-way) / GTX6500P is up to 37% faster\* than HP 3700 750 MHz fx<sup>10</sup> pro on the TAGITT CATIA 4D Navigator benchmark...

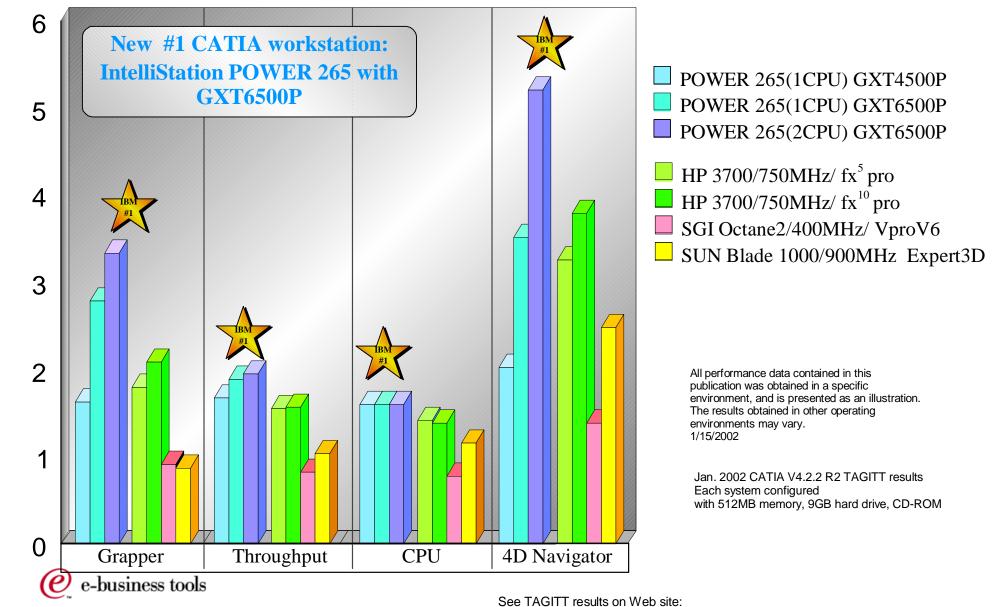
# and is up to 281% faster\* than the SUN Blade 1000 (900 MHz) Expert3D on the TAGITT CATIA Grapper benchmark

\*See TAGITT results on Web site: www-1.ibm.com/servers/eserver/pseries/solutions/plm/plm\_resources.html





### **LEADERSHIP CATIA V4 PERFORMANCE**



\*Relative performance to a 44P-170 (333 MHz)/GXT2000P IntelliStation POWER 265EX.PRZ


**Relative Performance**\*

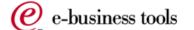
www-1.ibm.com/servers/eserver/pseries/solutions/plm/plm resources.html

15

### **POWER 265 Overview**







1 and 2-way SMP POWER3-II 64-bit
 450 MHz processors with 4MB L2 ECC cache

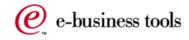
- 512MB to 8GB ECC memory
- 18.2GB to 291.2GB storage inside workstation
- Five PCI slots
- Integrated dual 10/100 Ethernet ports
- Three serial ports and one parallel port
- Two AC power supplies plus one additional supply for redundancy
- Meets quiet office acoustics spec

# **Advanced Chip Technology**




### • Copper Circuitry for Silicon Wafers

- Reduces system power consumption
- New semiconductor manufacturing process
- Copper is a superior electrical conductor
- IBM pioneered this technology
- More performance per design
- Greater reliability per processor







### **Enhanced 3D Graphics Accelerators**





#### Monitor Support:

- Resolutions supported 8/16/24-bit (Up to 2048 X 1536 @ 60 Hz)
- ISO 9241 compliant
- Analog and digital interfaces

#### <u>Software</u>

• AIX 4.3 and 5.1

#### **Graphics API''s**

• X11, graPHIGS, and OpenGL 1.2.1

#### PCI Bus Interface

- 64-bit 66 MHz
- Bus master support

#### **Base Function:**

128MB Unified Frame Buffer
 24-bit double-buffered up to 2048 x 1536
 24-bit double-buffered stereo up to 1280 x 1024
 24-bit Z-buffer
 4/8-bit overlay (SB) and 8-bit double-buffered

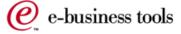
#### IntelliStation POWER 265EX.PRZ

### **Enhanced 3D Graphics Accelerators**

- The new GXT4500P and GXT6500P are replacement products of the popular GXT4000P and GXT6000P, providing up to 32% better performance with much lower prices.
- Class II and III Graphics Accelerator Solutions
  - Hardware geometry acceleration and lighting available in the Class III GXT6500P adapter
  - Double frame buffer, dual and 3D textures, HW occlusion culling in both adapters
- Performance boost over previous generation
  - -IBM Copper Chip Technology -350 MHz RAMDAC
  - -160 MHz graphics engine and frame buffer

#### Digital TFT support

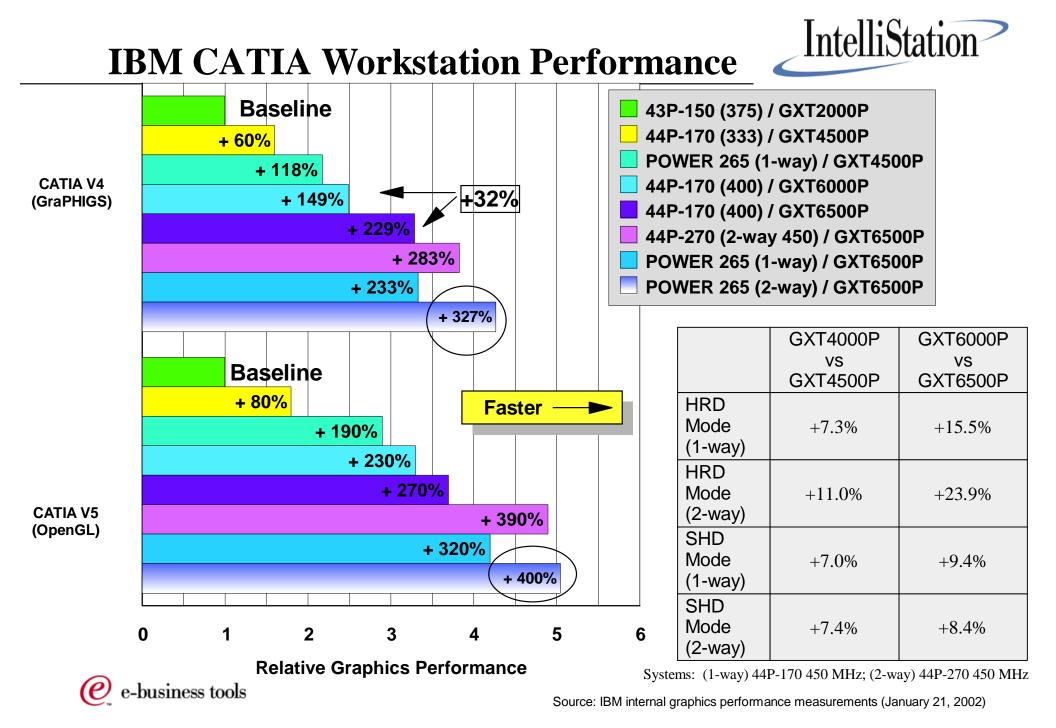
 2048 x 1536 resolution - analog or digital -P260, P275 or T210 in analog mode -T210 in razor-sharp digital mode



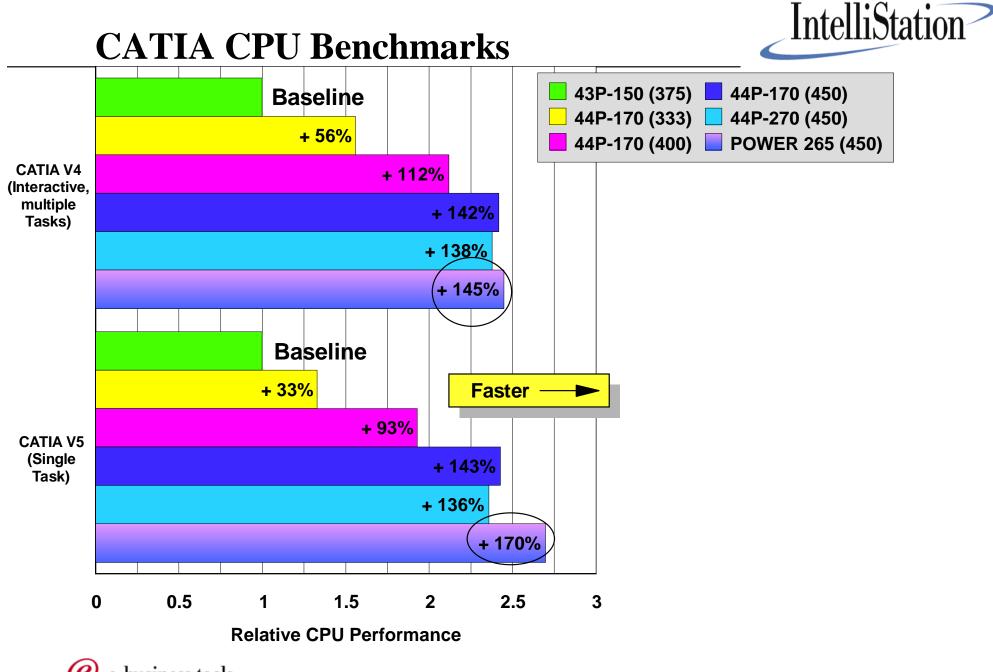








IntelliStation POWER 265EX.PRZ



e-business tools

Source: IBM internal graphics performance measurements (January 21, 2002)



### **IBM T210 High Resolution Display**



Size/Viewing Area	20.8"/20.8"
Maximum Resolution	2048 x 1536
Contrast Ratio	300:1
Brightness	235 cd/m2
Viewing Angles U/D/L/R	85/85/85/85
Portrait/Landscape Viewing	No
Interface	Hybrid
Additional Function	Picture in Picture Dual Input

Supports GXT6500P & GXT4500P digital interface

*e*-business tools

e-business tools

# **AIX Software Delivers**

A robust, scalable UNIX platform for critical applications

- Strong affinity with Linux for flexible solutions that fit your business
  - The connections needed for e-business and network computing
    - Security you can count on
  - Systems and network management that puts you in control
- An open and industry standards based platform that offers freedom of choice
- Service and support to help keep your business running





e-business tools

### **The Total Solution**

Running business and technical applications on the IBM IntelliStation workstation can help improve the productivity of both the user *and* the IT support team.

Superior application-focused performance

Outstanding price/performance ratio

Extensive portfolio of supported application

Advanced technologies

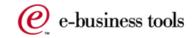
Standards-based manageability tools







# Additional product information



# **IBM IntelliStation POWER 265**

#### Processor

- 1-, 2-way SMP
- POWER3-II 450 MHz processor with 4MB L2 Cache per processor

#### **Memory Subsystem**

- 512MB 8GB ECC Memory
- 16 200-pin ECC DIMM slots
- 512MB(2x256MB), 1024MB(2x512MB) (installed in pairs)

#### Slots - 5 PCI

- Two 64-bit, 50 MHz, 3.3v
- One 64-bit, 33 MHz, 5.0v
- Two 32-bit, 33 MHz, 5.0v

#### **Integrated Features**

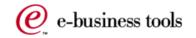
- Dual 10/100 Ethernet
- Dual Ultra3 SCSI (Internal, External)
- 3 Serial, 1 Parallel
- Keyboard, Mouse

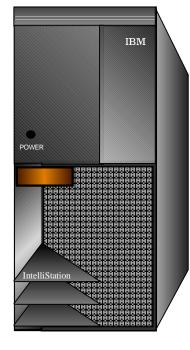
#### **Bays**

- 6 Hot-swappable disk, front access (Optional) 18.1, or 36.2GB
- 1 Internal 1" disk (non hot-swappable)
- 1 Media Bay: CD-ROM or DVD-RAM
- 1 Media Bay: CD-ROM, DVD-RAM, tape, disk (non hot-swappable)
- 1 Diskette standard

#### Power

- 2 AC power supplies
- Third optional for redundancy





#### **POWER 265**

#### Deskside Model

16.8" height x 8.5" width x 32" depth

#### **Prices**

#### 1-way w/GXT4500P \$12,995 2-way w/GXT4500P \$18,995

(IBM US list price as of 2/5/02-prices are subject to change without notice and dealer prices may vary)

#### **Graphics Adapters**

• 3D PCI graphics accelerators GXT4500P and GXT6500P

**IntelliStation** 

#### **Options**

- AIX V4.3.3 and V5.1.C
- Memory DIMMS
- Keyboard, mouse
- DASD
- PCI adapters
- External SCSI storage

#### **Setup / Maintenance**

- Customer set-up
- Customer installable features
- Auto reboot
- Lightpath Diagnostics
- 24x7 On-site warranty

#### RAS

- Service Processor
- Hot-swappable disks (optional)
- RAID 1 and RAID 5
- First Failure Data Capture
- ECC memory and L2 cache
- Hot-plug power and fans

#### **Control Panel and Indicators**

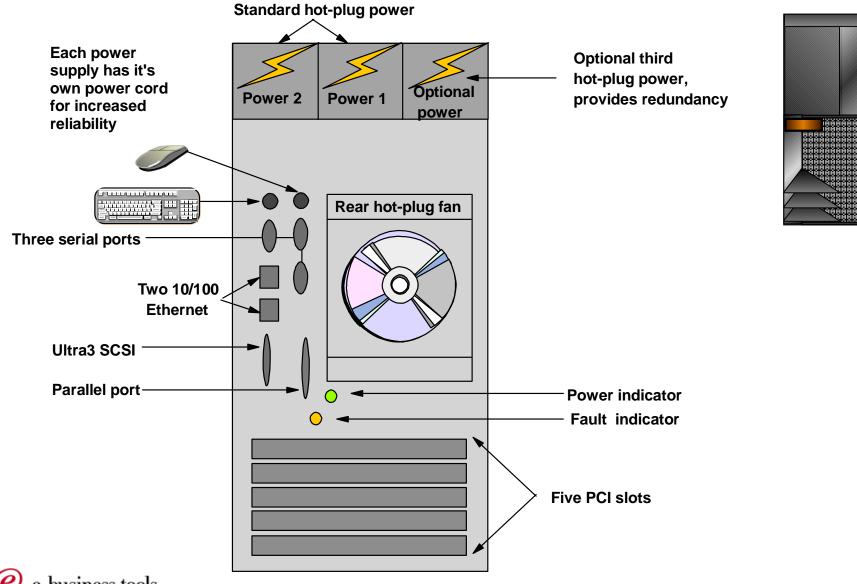
 Full op panel (2x16 backlid LCD) with power-on and attention LED

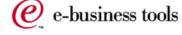
#### Certifications

- FCC Class "B"
- Environmental class "C"
- Acoustics quiet office

# **Rear View**








e-business tools

### **Internal RAID Capabilities**

The POWER 265 is capable of RAID 5 within the cover set using hot-swappable HDD technology for even higher system availability

With RAID 5, data is spread across multiple drives. An additional drive contains "parity" information – data which is created via an algorithm which uses the contents of the other drives as input. If the data on any individual drive is lost, the data on the remaining drives can be used to create the lost data by using the inverse of the original algorithm.





IntelliStation

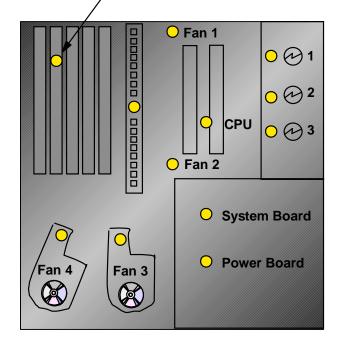
e-business tools

# **Light Path Diagnostics**

The POWER 265 incorporates Light Path Diagnostics<sup>)</sup>, enabling easy troubleshooting of hardware problems should a fault occur

- Quickly identifies failed system components similar to how paper jams in copiers are identified
- Speeds diagnosis of CPU, memory DIMMs, PCI adapters, power supplies and fans
- Enables quick replacement of defective components for higher system availability
- Minimizes system downtime





Amber light indicates fault



IntelliStation



### **Project eLiza**™

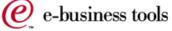
"Project eLiza's goal is to give businesses the ability to manage systems and technology infrastructures that are hundreds of times more complex than those in existence today. Self-managing servers are the ultimate in new tools for our customers: They're self-optimizing, self-configuring, self-healing and self-protecting. "

 First Failure Data Capture provides error information in real-time and makes it possible to determine the part/s (FRU/s) necessary for IBM Service to fix the real problem at the customer's convenience

 Virtually eliminates the need for re-creation of intermittent errors, which at a later time can be extremely time consuming, ineffective, and sometimes impossible

Project eLiza homepage at :

http://www-1.ibm.com/servers/eserver/introducing/eliza/index.html







IntelliStation



- The IntelliStation POWER 265 may be attached to a RAID adapter (#2498) which allows internal RAID 5 capability within the confines of the workstation. This is unheard-of in a workstation of this size and price class.
- By attaching the 6-pack of hot-swappable disks to a SCSI adapter #6203, significant availability benefits occur due to eliminating two single points of failure for booting the server.

AIX LVM mirroring can now allow the bolt-in boot disk (internal SCSI) to be mirrored with a hot-swappable disk attached to a totally separate SCSI adapter, eliminating failure if one of the SCSI controller paths is not available.

AIX, as well as data may be mirrored between the bolt-in drives and the six-packs. Both boot drives may be accessed via different controller paths providing significant availability benefits

*e*-business tools



### Hardware Features Designed to Increase Reliability and Availability

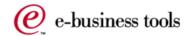
- Optional hot-swappable disks Allows replacement of HDDs without system reboot, increasing the system availability
- Optional hot-plug redundant power Third power supply can provide backup power should one of the two main power supplies fail or be disconnected increasing the system availability
- Hot-plug cooling fans Fans are designed to speed up if any one fan fails, to maintain system operation until the failed fan can be replaced for increased system availability
- ECC memory and ECC L2 Cache ECC technology provides superior error correction technology over parity error correction to increase system reliability





### Hardware Features Designed to Increase Serviceability

Service Processor - Separate processor independent of the main SMPs that is always on and allows local access or remote dial in (via external modem) to allow unattended start, shutdown and basic system administration features even when server power is off. The service processor provides a path to report a fault condition from a remote location. When serious problems are detected the service processor enables remote power control, reset and boot as well as remote maintenance and diagnostic activities. The service processor allows full remote system administration which allows the IT "expert" to be at a physically different location than the server or one IT "expert" to administer system maintenance and upgrades to multiple systems over a disperse geographic area.



# **Network and Connectivity**

### **Meeting Network Attachment Needs**

#### Asynchronous

- 8-port EIA 232/422
- 128-port RS232

### Local Area Networks (LAN)

- 10/100 Mbps Ethernet
- Gigabit Ethernet adapter (fibre or UTP)
  - Token-Ring
- Asynchronous Transfer Mode (ATM)
  - 155 Mbps fiber, UTP
  - 622 Mbps fiber

### Wide Area Networks

e-business tools

• X.25, SDLC

#### SSA Multi-initiator Adapter

- 8-way non-RAID clustering
- 2-way RAID capability

### SAN-ready Adapter/Switches

- Gigabit Fiber Channel adapters
- 8-, 16-, 32- and 64-port switches

#### Ultra3 RAID adapter

### Ultra3 and Ultra non-RAID adapters



